Abusing the MS Office protocol scheme

Matthias Zoellner January 31, 2022

Matthias Zoellner on Jan 31, 2022

Jan 31, 2022 15 min

During a research project, SySS IT security consultant Matthias Zöllner found out that in a standard installation of Windows Office files can be opened directly via certain URLs. This article shows how this works.

MS Office Protocol

Intro

When installing Microsoft Office under a recent Windows system, some default handlers for protocols are added. This opens some possibilities an attacker can try to abuse. The following blog post should bring some awareness about the possible attacks.

Test environment

The following tests have been conducted with the specified environment. However, other Windows and Office versions behave different, e.g. with an additional warning or even with less warnings. There are a lot of possible configurations, therefore the setup was like the following.

Product	Version
OS	Windows 10 Professional x64 1809
Office	Microsoft Office Professional Plus 2016 (Version 2109 Build 16.0.14430.20154) 32 bit

Everything was in the default settings as installated.

Details

Those handlers can be found via **Settings -> Default Apps -> Choose default applications by protocol**.

blog.syss.com/posts/abusing-ms-office-protos



Registered MS-Office protocol handler

As can be seen in the following figure, the MS-EXCEL protocol is registered with Excel. This behaviour is not exclusive for Excel. It also applies to Word, PowerPoint, etc.

The following handlers are getting registered:

ms-word://	ms-powerpoint://
ms-excel://	ms-visio://
ms-access://	ms-project://
ms-publisher://	ms-spd://
ms-infopath://	

Registered default handlers for protocls can be also found in the registry under:

```
Registry::HKEY_CLASSES_
ROOT\
```

By querying the registry, e.g. for MS protocols, we can see a lot registered. **NOTE**: The following output is compressed.

```
Get-Item Registry::HKEY_CLASSES_ROOT\ms-* | Out-String | select-string -Pattern
"URL" -SimpleMatch
    Hive: HKEY_CLASSES_ROOT
Name
                               Property
ms-aad-brokerplugin
                               (default)
                                            : URL:ms-aad-brokerplugin
                               (default)
                                           : Url:Access Protocol
ms-access
ms-actioncenter
                               (default)
                                           : URL:ms-actioncenter
                                           : URL:ms-appinstaller
ms-appinstaller
                               (default)
ms-apprep
                               (default)
                                           : URL:ms-apprep
ms-availablenetworks
                               (default)
                                           : URL:Available Networks Protocol
ms-calculator
                               (default)
                                            : URL:ms-calculator
                                            : URL:ms-chat
ms-chat
                               (default)
                                           : URL:ms-clock
ms-clock
                               (default)
ms-contact-support
                               (default)
                                           : URL:ms-contact-support
```

```
(default)
                                             : URL:ms-cortana
ms-cortana
                                (default)
                                             : URL:ms-cxh
ms-cxh
ms-cxh-full
                                (default)
                                             : CloudExperienceHost Launch
Protocol
ms-default-location
                                (default)
                                             : URL:ms-default-location
ms-device-enrollment
                                (default)
                                             : URL:ms-device-enrollment
ms-drive-to
                                (default)
                                             : URL:ms-drive-to
ms-edu-secureassessment
                                (default)
                                             : URL:ms-edu-secureassessment
                                (default)
ms-excel
                                             : Url:Excel Protocol
                                (default)
                                             : URL:ms-gamebar
ms-gamebar
ms-gamebarservices
                                (default)
                                             : URL:ms-gamebarservices
                                             : URL:ms-gamingoverlay
ms-gamingoverlay
                                (default)
ms-get-started
                                (default)
                                             : URL:ms-get-started
ms-getoffice
                                (default)
                                             : URL:ms-getoffice
ms-holographicfirstrun
                                (default)
                                             : URL:ms-holographicfirstrun
ms-inputapp
                                (default)
                                             : URL:ms-inputapp
ms-ipmessaging
                                (default)
                                             : URL:ms-ipmessaging
ms-mobileplans
                                             : URL:ms-mobileplans
                                (default)
                                             : URL:ms-msdt
ms-msdt
                                (default)
ms-officeapp
                                             : URL:ms-officeapp
                                (default)
ms-officecmd
                                (default)
                                             : URL:ms-officecmd
                                             : URL:ms-oobenetwork
ms-oobenetwork
                                (default)
                                             : URL:ms-paint
ms-paint
                                (default)
ms-penworkspace
                                (default)
                                             : URL:ms-penworkspace
ms-people
                                (default)
                                             : URL:ms-people
ms-perception-simulation
                                             : Url:Perception Simulation Protocol
                                (default)
ms-phone
                                (default)
                                             : URL:ms-phone
ms-photos
                                (default)
                                             : URL:ms-photos
ms-playto-miracast
                                (default)
                                             : URL:ms-playto-miracast
ms-powerpoint
                                (default)
                                             : Url:PowerPoint Protocol
ms-projection
                                             : URL:ms-projection
                                (default)
                                             : Url:Publisher Protocol
ms-publisher
                                (default)
ms-quick-assist
                                (default)
                                             : URL:ms-quick-assist
                                             : URL:ms-rd
ms-rd
                                (default)
ms-retaildemo-launchbioenrollm (default)
                                             : URL:ms-retaildemo-
launchbioenrollmentent
ms-retaildemo-launchstart
                                (default)
                                             : URL:ms-retaildemo-launchstart
ms-screenclip
                                (default)
                                             : URL:ms-screenclip
                                (default)
                                             : URL:ms-screensketch
ms-screensketch
ms-settinas
                                (default)
                                             : URL:ms-settings
ms-settings-airplanemode
                                             : URL:ms-settings-airplanemode
                                (default)
ms-settings-bluetooth
                                             : URL:ms-settings-bluetooth
                                (default)
                                             : URL:ms-settings-cellular
ms-settings-cellular
                                (default)
                                             : URL:Devices Flow Connectable
ms-settings-connectabledevices (default)
Devices Protocol
ms-settings-displays-topology
                                (default)
                                             : URL:Devices Flow Display Topology
Protocol
ms-settings-e-mailandaccounts
                                (default)
                                             : URL:ms-settings-e-mailandaccounts
ms-settings-language
                                (default)
                                             : URL:ms-settings-language
ms-settings-location
                                (default)
                                             : URL:ms-settings-location
ms-settings-lock
                                (default)
                                             : URL:ms-settings-lock
ms-settings-mobilehotspot
                                (default)
                                             : URL:ms-settings-mobilehotspot
ms-settings-notifications
                                (default)
                                             : URL:ms-settings-notifications
ms-settings-power
                                (default)
                                             : URL:ms-settings-power
ms-settings-privacy
                                (default)
                                             : URL:ms-settings-privacy
ms-settings-proximity
                                (default)
                                             : URL:ms-settings-proximity
ms-settings-screenrotation
                                (default)
                                             : URL:ms-settings-screenrotation
ms-settings-wifi
                                (default)
                                             : URL:ms-settings-wifi
ms-settings-workplace
                                (default)
                                             : URL:ms-settings-workplace
                                (default)
                                             : URL:ms-sttoverlay
ms-sttoverlay
                                             : URL:ms-sway
ms-swav
                                (default)
ms-taskswitcher
                                (default)
                                             : URL:ms-taskswitcher
```

ms-to-do	(default)	: URL:ms-to-do
ms-todo	(default)	: URL:ms-todo
ms-unistore-e-mail	(default)	: URL:ms-unistore-e-mail
ms-virtualtouchpad	(default)	: URL:Virtual Touchpad
ms-voip-call	(default)	: URL:ms-voip-call
ms-voip-video	(default)	: URL:ms-voip-video
ms-walk-to	(default)	: URL:ms-walk-to
ms-wcrv	(default)	: URL:ms-wcrv
ms-whiteboard-cmd	(default)	: URL:ms-whiteboard-cmd
ms-whiteboard-preview	(default)	: URL:ms-whiteboard-preview
ms-windows-search	(default)	: URL:ms-windows-search
ms-windows-store	(default)	: URL:ms-windows-store
ms-windows-store2	(default)	: URL:ms-windows-store2
ms-word	(default)	: Url:Word Protocol
ms-wpc	(default)	: URL:ms-wpc
ms-wpdrmv	(default)	: URL:ms-wpdrmv
ms-xbet-survey	(default)	: URL:ms-xbet-survey
ms-xbl-3d8b930f	(default)	: URL:ms-xbl-3d8b930f
ms-xgpueject	(default)	: URL:ms-xgpueject

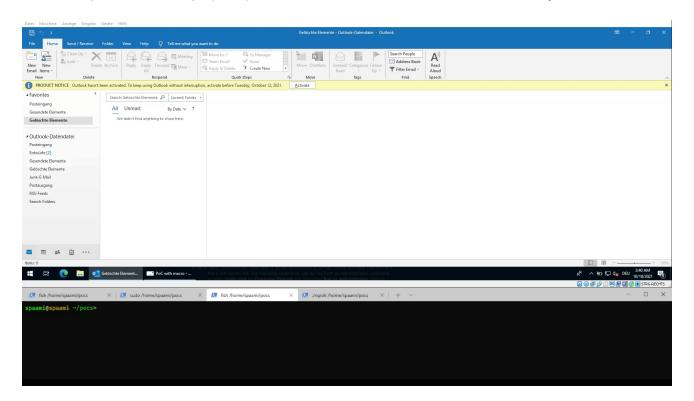
A detailed description by Microsoft about the Office protocols can be found <u>here</u>.

A complete Office URL looks like the following:

```
ms-
excel:ofv|u|https://192.168.1.10/poc.x
ls
```

If this URL is sent via e-mail or pasted in the Explorer, Excel is trying to open the specified file.

Here is a proof of concept (PoC) if the URL is sent via e-mail and clicked by the user.



Demo of opening a link to a xlsm file containing a reverse shell macro

It was possible to abuse this behaviour at some penetration tests, resulting in a 1-click Remote Code Execution (RCE) if the protection is based on the e-mail appliance and the Office security settings for macros are not configured.

NOTE: In the default settings, a warning is shown when opening the file via a browser, but not when opening it from Outlook. There might be an inconsistency through the programms, allowing access to those protocoll handlers.

Bypass e-mail security appliance

As only a link is sent via e-mail, there is no file to inspect for an e-mail security appliance.

For link inspection it is quite easy to deliver different content for the scanner, as the user agent sent contains the wording "Microsoft Office" and the scanner in most cases does not. Therefore, harmless content can be delivered to the scanner, bypassing the link inspection.

Showing the headers of an HTTP request from Excel

Integrated authentication dialog

If the server hosting the file asks for some authentication, an Excel-internal dialog is shown. As this dialog is integrated in Excel, this might create some additional trust for the user to enter credentials.

Server-side preparation

On the server side, for simplicity reasons we run the great tool <u>responder</u> with the following command:

```
spaami@spaami ~> sudo responder -I eth0 -v --lm -A
[sudo] password for spaami:
 _| -_|_ --| _ | _ | | _ | | -_|
 NBT-NS, LLMNR & MDNS Responder 3.0.6.0
 Author: Laurent Gaffie (laurent.gaffie@gmail.com)
 To kill this script hit CTRL-C
[+] Poisoners:
   LLMNR
                          [ON]
   NBT-NS
                          [NO]
   DNS/MDNS
                          [ON]
[+] Servers:
   HTTP server
                          [NO]
   HTTPS server
                          [ON]
                          [OFF]
   WPAD proxy
   Auth proxy
                          [OFF]
   SMB server
                          [ON]
                          [NO]
   Kerberos server
   SQL server
                          [NO]
   FTP server
                          [ON]
   IMAP server
                          [ON]
```

POP3 server SMTP server DNS server LDAP server RDP server DCE-RPC server WinRM server	[ON] [ON] [ON] [ON] [ON] [ON]
[+] HTTP Options: Always serving EXE Serving EXE Serving HTML Upstream Proxy	[OFF] [OFF] [OFF]
[+] Poisoning Options: Analyze Mode Force WPAD auth Force Basic Auth Force LM downgrade Fingerprint hosts	[ON] [OFF] [OFF] [ON] [OFF]
<pre>[+] Generic Options: Responder NIC Responder IP Challenge set Don't Respond To Names [] [+] Listening for events</pre>	[eth0] [192.168.178.115] [random] ['ISATAP']

This creates some listening services on ports

spaami@spaami ~>	su(do netstat -antp grep	3322	
tcp 0		192.168.178.115:443	0.0.0.0:*	LISTEN
3322/python3				
tcp 0	0	192.168.178.115:445	0.0.0.0:*	LISTEN
3322/python3				
tcp 0	0	192.168.178.115:3389	0.0.0.0:*	LISTEN
3322/python3				
tcp 0	0	192.168.178.115:5985	0.0.0.0:*	LISTEN
3322/python3				
tcp 0	0	192.168.178.115:389	0.0.0.0:*	LISTEN
3322/python3				
tcp 0	0	192.168.178.115:135	0.0.0.0:*	LISTEN
3322/python3				
tcp 0	0	192.168.178.115:587	0.0.0.0:*	LISTEN
3322/python3				
tcp 0	0	192.168.178.115:139	0.0.0.0:*	LISTEN
3322/python3				
tcp 0	0	192.168.178.115:110	0.0.0.0:*	LISTEN
3322/python3	_			
tcp 0	0	192.168.178.115:143	0.0.0.0:*	LISTEN
3322/python3	_	100 100 170 115 00		
tcp 0	0	192.168.178.115:80	0.0.0.0:*	LISTEN
3322/python3	_	100 100 170 115.50	0 0 0 0 *	LICTEN
tcp 0	0	192.168.178.115:53	0.0.0.0:*	LISTEN
3322/python3 tcp 0	0	192.168.178.115:21	0.0.0.0:*	LISTEN
tcp 0 3322/python3	0	192.100.176.115.21	0.0.0.0.	LISTEN
tcp 0	0	192.168.178.115:88	0.0.0.0:*	LISTEN
3322/python3	U	192.100.170.115.00	0.0.0.0.	LISTEN
tcp 0	0	192.168.178.115:25	0.0.0.0:*	LISTEN
3322/python3	U	192.100.170.113.23	0.0.0.0.	LISTEN
tcp 0	0	192.168.178.115:1433	0.0.0.0:*	LISTEN
3322/python3	0	102.100.17.0.1110.1400	3.010101	LIGILIN
tcp 0	0	192.168.178.115:49849	0.0.0.0:*	LISTEN
3322/python3	•			

Gathering NTLM hashes

If we generate a link, pointing to one of those services, we get the authentication pop-up in Excel.

```
ms-
excel:ofv|u|https://192.168.178.115/poc.x
ls
```

- Showing the Excel authentication pop-up
- Entering some credentials

If a user enters credentials here, they are transferred as NetNTLMv2 credentials and can be cracked by the attacker. This of course implies that the password is weak enough to get cracked. Showing the captured NetNTLMv2 hash

To verify if this is crackable, we can check the password with john.

```
spaami@spaami ~ [1]> echo "Passw0rd!" | sudo john
/usr/share/responder/logs/HTTP-NTLMv2-192.168.178.249.txt --pipe
Using default input encoding: UTF-8
Loaded 8 password hashes with 8 different salts (netntlmv2, NTLMv2 C/R [MD4
HMAC-MD5 32/64])
Will run 2 OpenMP threads
Press Ctrl-C to abort, or send SIGUSR1 to john process for status
Warning: Only 1 candidate left, minimum 2 needed for performance.
Passw0rd! (IEUser)
7g 0:00:00:00 700.0g/s 100.0p/s 800.0c/s 800.0C/s Passw0rd!
```

If the URL is pointing to a server, which can be resolved via the shortname (in this case "spaami"), there is no Windows Security dialog and an authentication with the hashed users (domain) credentials is performed immediately. This situation emerges mostly when the attacker machine is in the same local network, but also attacks over the internet might be possible, if the attacker is able to gain access to a configured trusted domain.

Attacker system is in the same trusted network segment. Showing the captured NetNTLMv2 hash

This is not a new behaviour and some details about this "forced authentication" can be found here.

Basic Auth

If we change our responder command to send a BasicAuth instead of the NTLM challenge, we can even receive credentials in cleartext.

```
spaami@spaami ~> sudo responder -I eth0 -v --lm -A
 .----,----,----,----,----,----,--|__|,----
 NBT-NS, LLMNR & MDNS Responder 3.0.6.0
 Author: Laurent Gaffie (laurent.gaffie@gmail.com)
 To kill this script hit CTRL-C
[+] Poisoners:
   LLMNR
                             [NO]
   NBT-NS
                             [ON]
   DNS/MDNS
                             [ON]
[+] Servers:
                             [ON]
   HTTP server
   HTTPS server
                             [ON]
   WPAD proxy
                             [OFF]
   Auth proxy
                             [OFF]
   SMB server
                             [NO]
   Kerberos server
                             [NO]
   SQL server
                             [ON]
   FTP server
                             [NO]
                             [ON]
   IMAP server
   POP3 server
                             [ON]
   SMTP server
                             [UO]
   DNS server
                             [NO]
   LDAP server
                             [ON]
   RDP server
                             [ON]
   DCE-RPC server
                             [NO]
   WinRM server
                             [ON]
[+] HTTP Options:
   Always serving EXE
                             [OFF]
   Serving EXE
                             [0FF]
   Serving HTML
                             [0FF]
   Upstream Proxy
                             [0FF]
[+] Poisoning Options:
   Analyze Mode
                             [NO]
   Force WPAD auth
                             [OFF]
   Force Basic Auth
                             [NO]
   Force LM downgrade
                             [ON]
   Fingerprint hosts
                             [OFF]
```

[+] Generic Options:

```
Responder NIC
Responder IP
Challenge set
Don't Respond To Names

['ISATAP']

[+] Listening for events...
```

The URL for the attack is as follows:

```
ms-
excel:ofv|u|https://192.168.178.115/poc.x
ls
```

After opening the link again, a Windows Security dialog is shown. Showing the Excel authentication pop-up If a user enters credentials however, we receive them base64 encoded, and the responder automatically decodes them. Showing the captured credentials

Ports and protocols

There is no limit on ports and protocols. So, for example, it is possible to use non default ports like 8843.

```
ms-
excel:ofv|u|https://213.178.22.33:8843/poc.c
sv
```

To easily capture the requests on the server, it is possible to forward them to the listening responder ports. This can be done via iptables or a quite simple socat command.

```
sudo socat TCP-LISTEN:8843, reuseaddr, fork TCP:192.168.178.115:443
```

Additional other protocols are possible, and they also might trigger different behaviour. By using FTP for example, a different dialog is shown.

```
ms-
excel:ofv|u|ftp://192.168.178.115/poc.x
ls
```

Showing the Excel FTP authentication pop-up

As FTP is an unencrypted protocol, this also allows an attacker to gather cleartext credentials. Showing cleartext credentials via FTP

To discover additional supported protocols, a simple approach was used. By taking the list of typical protocols from Wikipedia and the following script and wireshark running on the server side it was verified if any requests are sent.

```
Get-Content C:\Users\IEUser\Desktop\AllProtos.txt | ForEach-
Object {
$ie = new-object -com internetexplorer.application
$ie.visible=$true
$ie.navigate($_)
}
```

Fuzzing approach

The following protocols have been identified as working:

```
ftp:// == FTP (Port 21)
file:// == SMB (Port 445 +
139)
http:// == HTTP (Port 80)
https:// == HTTPS (Port
443)
```

Non default files

Another risk comes from the fact, that the often suggested mitigation for exploits and accidentally triggered actions is to change the default application. This protection can be bypassed by calling MS Office URLs which then forces Office to open the specified file despite the default application. The following file types have been found to be opened by MS Excel:

.CSV
.HTM
.IQY
.MHTML
.ODS
.TXT
.XLAM
.XLM

.XLS	.XLSB
.XLSM	.XLSX
.XLT	.XLTM
.XLTX	.XLW
.ZIP	

And this is only Excel. There is a similar amount of file types for each Office programm, like Word, Powerpoint, Access and OneNote. This brings back some old attack paths.

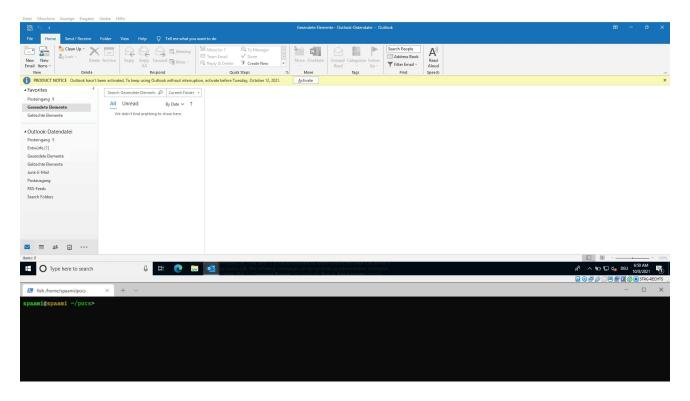
SLK files

```
ms-
excel:ofv|u|http://192.168.178.115:8080/rce.s
lk
```

A SLK file is quite an old relict and allows code execution in only a few characters. A minimal PoC looks like this:

```
ID;P
0;E
NN;NAuto_open;ER101C1;KOut
Flank;F
C;X1;Y101;K0;EEXEC("calc.exe"
)
C;X1;Y102;K0;EHALT()
F
```

It is using the XLM 4.0 macros from Office, which might get <u>removed</u> in the future by Microsoft.



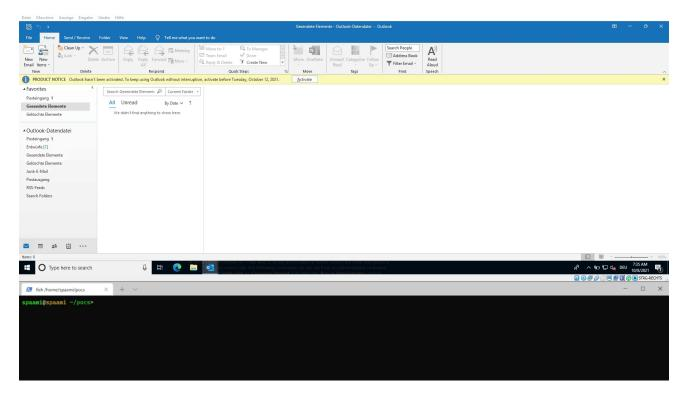
Demo showing the attack vector of a SLK file

CSV files

```
ms-
excel:ofv|u|https://213.178.22.33:8843/poc.c
sv
```

The same behaviour is working for CSV files with the DDE for code execution.

Showing the warning if the DDE is disabled Setting for DDE protection



Demo showing the attack vector of a CSV file

TXT files

Even completely different file endings are possible. Office will happily try to open them und trigger on the content.

```
ms-
excel:ofv|u|http://192.168.178.115/rce.t
xt
```

For *.txt files, two seperate attacks are possible. Variant a) is to insert CSV content.

```
$> cat rce.txt
=cmd|' /C
calc'!notthissheet
```

Variant b) is just to rename a *.doc file to *.txt and here also Office will try to load the containing macros.

Opening a TXT file and Word interpretating it as doc, containing macros

Steal files

The possibility to create a file from a template and provide the default save folder creates some additional attack vectors for social engineering. If a user is tricked to write sensitive content into a file and saves it, an attacker might have immediately access to it, as it is stored on the attacker system (SMB or WebDAV).

Ask for sensitive information

Attackers may provide a fake "password safe" in Excel, where the users should store their passwords to store them safe.

The following file was openend via an URL pointing to a WebDAV folder allowing anonymous access. *Openening a file on a WebDAV server*

By pressing STRG+S or the "save" button, the file is saved directly on the WebDAV server.

Save an opened file on a WebDAV server

This might leak sensitive data, as the user might not be aware that the file is immediately pushed to the server.

Use automatic fields in combination with data connections

In the template, attackers can provide connections to local files and trick the user into allowing the data connections. Again when saving, sensitive content might be stored inside the Office document without the user being aware of it.

The following document was opened via the WebDAV server and as we can see, the data fields are empty. Openening a file on a WebDAV server with data connections

After enabling the "External Data Connections" Message about the blocked External Data Connections

some folders and files are read from the local machine and the content is inserted into the document. Including the local folder and a local file into the document

This is done by Powerquery as it can be seen in the following two screenshots. Reading a folder: Configured Powerquery for the users folder

Reading a sensitive file, including the detection of the actual username: Configured Powerquery for the users .ssh key

Conclusion

The MS Protocol handler bring some additional attack surface for clients. It should be considered to disable them if they are not in use, however they are normally used by Office 365 and Sharepoint.

If it is not possible to disable them, it should at least considered disabling macros, DDE and enable protected view.

Links

Work and inspiration from others:

- The great tool responder: https://github.com/lgandx/Responder
- Database of possibly malicious file extensions: https://filesec.io/
- CVE-2019-0801 Path traversal in Office links: https://www.zerodayinitiative.com/blog/2019/9/24/cve-2019-0801-microsoft-office-uri-hyperlink-hijinks
- General analysis for custom protocol handlers: https://parsiya.net/blog/2021-03-17-attack-surface-analysis-part-2-custom-protocol-handlers
- MS-Teams URL handler exploit: https://positive.security/blog/ms-officecmd-rce
- SYLK file format: https://outflank.nl/blog/2019/10/30/abusing-the-sylk-file-format/

paper