Steal-It Campaign | ThreatLabz

zscaler.com/blogs/security-research/steal-it-campaign

Niraj Shivtarkar, Avinash Kumar

Live Global Events: Secure, Simplify, and Transform Your Business.

See Agenda and Locations

Zscaler: A Leader in the 2023 Gartner® Magic Quadrant[™] for Security Service Edge (SSE)

Get the full report



Zero Trust Exchange Platform

Learn how Zscaler delivers zero trust with a cloud native platform that is the world's largest security cloud



Transform with Zero Trust Architecture Propel your transformation journey Secure Your Business Goals Achieve your business and IT initiatives Learn, connect, and get support. Explore tools and resources to accelerate your transformation and secure your world Amplifying the voices of real-world digital and zero trust pioneers

<u>Visit now</u>



Resource Center

Stay up to date on best practices

Events & Trainings

Find programs, certifications, and events

Security Research & Services

Get research and insights at your fingertips

Tools

Tools designed for you

Community & Support

Connect and find support

Industry & Market Solutions

See solutions for your industry and country

Resource Center

Stay up to date on best practices

Events & Trainings

Find programs, certifications, and events

Security Research & Services

Get research and insights at your fingertips

Tools

Tools designed for you

Community & Support

Industry & Market Solutions

<u>About Zscaler</u> Discover how it began and where it's going

Partners Meet our partners and explore system integrators and technology alliances

<u>News & Announcements</u> Stay up to date with the latest news

Leadership Team Meet our management team

<u>Partner Integrations</u> Explore best-in-class partner integrations to help you accelerate digital transformation

Investor Relations See news, stock information, and quarterly reports

Environmental, Social & Governance Learn about our ESG approach

Careers Join our mission

<u>Press Center</u> Find everything you need to cover Zscaler

<u>Compliance</u> Understand our adherence to rigorous standards

Zenith Ventures Understand our adherence to rigorous standards

Zscaler Blog

Get the latest Zscaler blog updates in your inbox

Subscribe

Introduction

Zscaler ThreatLabz recently discovered a new stealing campaign dubbed as the "Steal-It" campaign. In this campaign, the threat actors steal and exfiltrate NTLMv2 hashes using customized versions of Nishang's Start-CaptureServer PowerShell script, executing various system commands, and exfiltrating the retrieved data via Mockbin APIs.

Through an in-depth analysis of the malicious payloads, our team observed a geofencing strategy employed by the campaign, with specific focus on targeting regions including Australia, Poland, and Belgium. These operations use customized PowerShell scripts, designed to pilfer crucial NTLM hashes before transmitting it to the Mockbin platform. The initial phase of the campaign involves the deployment of LNK files concealed in zip archives, while ensuring persistence within the system through strategic utilization of the StartUp folder. Additionally, the gathered system information and NTMLv2 hashes are exfiltrated using Mockbin APIs.

We believe the Steal-It campaign may be attributed to APT28 (aka Fancy Bear) based on its similarities with the APT28 cyber attack reported by CERT-UA in the <u>Threat Actor Attribution</u> section.

Key Takeaways

- **Exfiltration Tactics:** We discovered that the threat actor steals and exfiltrates NTLM hashes using customized scripts from the Nishang framework and system information by executing system commands. Once captured, the data is exfiltrated via mock APIs.

- **Explicit Images as Lures:** The Fansly Whoami Exfil and Exfil Sysinfo OnlyFans infection chain variations use explicit images of models to entice victims to execute the initial payload.

- Geofencing and Targeted Regions: Threat actors use a geofencing strategy with specific focus on targeting regions including Australia, Poland, and Belgium.

- Mockbin as a Service: We observed the use of Mockbin, an API endpoint generating tool, and mock APIs to transfer stolen data such as NTLM hashes and command output.

Campaign Analysis

After analyzing multiple samples for the Steal-It campaign, we categorized the infection chains based on the variations observed in the TTPs. The sections below depict these infection chains.

NTLMv2 Hash Stealing Infection Chain

How it works

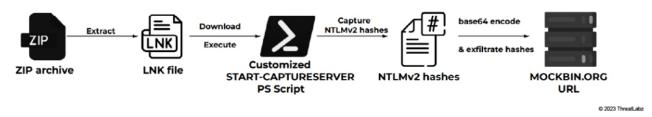


Figure 1: NTLMv2 hash stealing infection chain flow

Overview

The NTLMv2 hash stealing infection chain steals NTLMv2 hashes by utilizing a customized version of Nishang's Start-CaptureServer PowerShell script and transmitting the stolen hashes via mocky API's to Mockbin.

Technical Analysis

The infection chain begins with a ZIP archive bundled with a malicious LNK (shortcut) file, the LNK file is commissioned to download and execute another PowerShell script from **mockbin[.]org** and **webhook[.]site** as seen in the screenshot below.

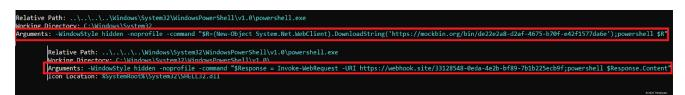


Figure 2: Initial LNK File downloading & executing a customized Nishang's Start-CaptureServer PowerShell script

The PowerShell Script executed by the malicious LNK file is a customized version of Nishang's <u>Start-CaptureServer.ps1</u> script that is especially developed to capture NTLMv2 hashes.

The threat actors modified **Start-CaptureServer.ps1** by removing:

- comments
- detectable strings ito evade static detections
- basic authentication method for capturing credentials

The most significant modification our team observed was that the captured base64-encoded NTLMv2 hashes are exfiltrated by calling the **Net.WebClient.DownloadString()** function with the URL: **https[:]//mockbin.org/bin/<id>**"as an argument. This is depicted in the screenshot below.



© 2023 ThreatLabz

Figure 3: A customized version of Nishang's Start-CaptureServer PowerShell script

Once the **DownloadString()** function is executed, it performs a GET request to the specified **mockbin.org URL**.

Mockbin enables you to create custom endpoints for testing, mocking, and monitoring HTTP requests and responses across different libraries, sockets, and APIs. When the GET request is made to the Mockbin URL with a captured base64-encoded NTMLv2 hash, the request is logged on the server side and can be tracked by threat actors.

SystemInfo Stealing Infection Chain

How it works

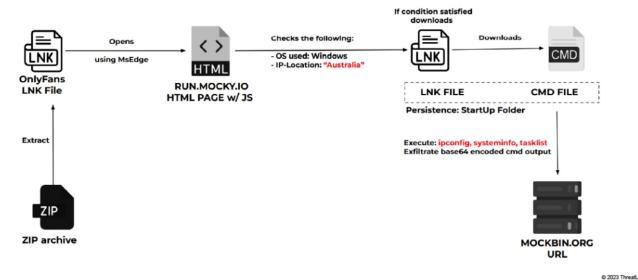


Figure 4: Systeminfo stealing infection chain flow

Overview

The Systeminfo stealing infection chain uses the OnlyFans brand to entice users into downloading the later stages of the chain, which exfiltrate command outputs to Mockbin.

Technical Analysis

This infection chain starts with a ZIP archive named **"best_tits.zip"** bundled with a malicious LNK (shortcut) file called **onlyfans.com-1.lnk**.

Upon execution, the malicious LNK file runs a command that opens the Microsoft Edge browser with a base64 encoded argument. This argument is a JavaScript one liner redirecting to the http://run[.]mocky[.]io/v3/<id>



Figure 5: Initial LNK file - OnlyFans

To conceal the malicious redirection, the command also opens the legitimate OnlyFans website in another tab and pauses execution for 9 seconds.

Now the opened **run[.]mocky[.]io URL** is a HTML page with malicious JavaScript code that performs the following actions:

© 2023 ThreatLabz

- Verifies if the userAgent header includes the keyword "win" to determine if the operating system being used is Windows.
- Utilizes the IPAPI Geolocation API to check if the country code is "AU" (Australia).

Specifically looking for the "AU" country code indicates the infection chain is geofenced and targeting users from Australia.

If the user's operating system is Windows and they are located in Australia, the code proceeds to download another malicious LNK file named **m8**. This file is created by decoding a base64-encoded blob of data, as illustrated in the screenshot below.

<pre>\$.getJSON('<u>https://ipapi.co/json'</u>, function(data) {</pre>	Checks Country Code
if (window.navigator.userAgent.toLowerCase().includes('win') & data.country.toLowerC	'ase () == 'au')
var a = document.createElement('a'); Base64 encoded malicious LNK file	e
a.href =	
'data:x/x;base64,TAAAAAEUAgAAAAAAAAAAAAAAAAAbaAbaAbaAbaAaCgSpikww9gBs5jAtkWk2QEoEqYpMMPY	адссамахаааавмааааааааааааааааааадивгааб
gIACswMJ0ZAC9D01wAAAAAAAAAAAAAAAAAAAAAAAAAAAAAAAGVgAxAAAAAAADFVgpnEABXaW5kb3dzAEAACQAEAO++h09	
gBkAG8AdwBzAAAAFgBaADEAAAAAANVWuUIQAFN5c3RlbTMyAABCAAkABADvvodPd0jVVrlsLgAAANwMAAAAAAAAAAAAAAAAAAAAAAAAAAAAAAAAA	EAAAAAAAAAAAAAAAAAAACKcx8AUwB5AHMAdAB1AG
ADIAAJwDAChV9hggAGNt2C5leGUAQAAJAAQA774oVfYY1VbBai4AAABR8gAAAAABAAAAAAAAAAAAAAAAAAAAAAAA	
AAAAAAAAASQAAABEAAAAAAAAAA+3JCaBAAAAAAQzpcV2luZG93c1xTeXN0ZW0zMlxjbWQuZXhlAAA3ACUAYQBw	
BkaG8AdwBzAFwAUwB0AGEAcgB0ACAATQB1AG4AdQBcAFAAcgBvAGcAcgBhAG0AcwBcAFMAdABhAHIAdAB1AHAAAB1AHAABAAAAABAAAAABAAAAAAAA	
HQAcAA6AC8ALwByAHUAbgAuAG0AbwBjAGsAeQAuAGkAbwAvAHYAMwAvADkAOQBjADYANwA3AGUAYgAtADIAMQ	
MgBlaGYAMQAzaCYAdABpAG0aZQBvAHUAdAAgADkAIAA+AG4AdQBsACYAbQBvAHYAZQAgAC8AeQAgACUAdQBzA	
cAG0AOAAgAG0AOAAuAGMAbQBkACIAIQAlAHMAeQBzAHQAZQBtAHIAbwBvAHQAJQBcAHMAeQBzAHQAZQBtADMA	
VjjQAAAAAAAAAAAAAAAAAAAAAAAAAAAAAAAAAAA	
<u> </u>	
ааааааааааааааааааааааааааааааааааааааа	
ААААААААААААААААААААААААААААААААААААААА	
RARARARARARARARARARARARARARARARARARARA	
AAAAAAAAAAAAAAAAAAAAAAAAAAAAAAAAAAAAAAA	
hvc3QAAAAAAAAAAAAAAAAAAAAD6LO9sdD8+TLPHNfezE9BqcxT0LuIF7hGn6qAMKSdznPos72x0Pz5Ms8c197MT0Gp	
/wTkyaYbc5xAAAABAAAAAAAAAAAAAAAAAAAAAAAAAAAAAAAA	
MQAtADEAMAAwADEAAAAAAAAAAAAAAAAAAAAMVNQU7EWbUstjXBIpOhALqQ9eIwdAAAaaAAAAABIAAAAHuRQ+QAAA	
a.download = 'm8'; Downloads LNK File	,
a.click(); Downloads LINK File	
window.location.replace(' <u>http://msn.com/tr-tr'</u>);}	

Figure 6: Run[.]Mocky[.]io HTML page geofenced to target users from Australia

Furthermore, the downloaded LNK file is copied to the **Startup** folder as specified in the argument of the previous LNK file: **move /y %userprofile%\Downloads\m8 m8.Ink**.

Since the working directory of the previous LNK file is set to the **Startup** folder path, the LNK file is copied into the **Startup** folder. Because of this, the **m8.Ink** file will be executed every time the system is restarted, allowing persistence on the system.

When executed, the downloaded LNK file **m8.lnk** downloads a CMD file from **run[.]mocky[.]io** and copies it to the **Startup** folder as **m8.cmd**, following the same method as the previous LNK file. These actions are depicted in the screenshot below.

Name	^	Date modified	Туре	Size			
🧯 m8			Shortcut	3 KB			
	CANKE development	22) and and					
	C:\Windows\System	32\cmd.exe				-	

Figure 7: LNK file downloading the final script

© 2023 ThreatLabz

The CMD file **m8.cmd** is executed on a system reboot, and is the final script commissioned to gather and exfiltrate the system information. Once executed, it first runs the following three system commands and stores the output in the **ProgramData** directory.

- ipconfig
- systeminfo
- tasklist

From here, the script base64 encodes the command output files using **CertUtil** and sets environment variables for the base64-encoded command outputs using **set /p ipc=** <%programdata%\<b64enc_cmdoutput>.

The newly set environment variables are exfiltrated by performing a GET request to the **mockbin[.]org** using **certutil -urlcache -f <http[:]//mockbin[.]org/bin/<id>/%env_var%**. The environment variables are passed on in the request as shown in the screenshot.



Figure 8: Final script - Execute system commands and exfiltrate output to Mockbin.org

Towards the end of the script, clean up takes place where the command output files are deleted and the command outputs of executed commands: ipconfig, systeminfo, tasklist are exfiltrated to Mockbin URL.

Fansly Whoami Exfil Infection Chain

How it works

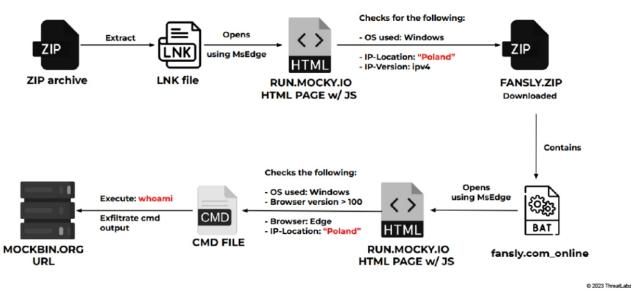


Figure 9: Fansly whoami exfil infection chain flow

Overview

The Fansly whoami exfil infection chain uses the Fansly brand to entice users into downloading the later stages of the chain, which exfiltrate command outputs to Mockbin.

Technical Analysis

This infection chain begins with a ZIP archive bundled with a malicious LNK (shortcut) file. The LNK file opens the **http://run[.]mocky[.]io/v3/<id>** URL in a browser, which consists of an HTML page with malicious Javascript. This HTML page is different from the page described in the "Systeminfo stealing infection chain" section. In this case, the JavaScript performs the following actions:

- Verifies if the userAgent header includes the keyword "win" to determine if the operating system being used is Windows.
- Utilizes the IPAPI Geolocation API to check if the country code is "PL" (Poland).
- Verifies whether the IP address version is "ipv4"

Specifically looking for the "PL" country code indicates the infection chain is geofenced and targeting users from Poland.

If all of the conditions above are satisfied, the JavaScript downloads a ZIP file named **fansly.zip** by decoding a large base64 blob. The ZIP file includes three explicit JPEG images of Ukrainian and Russian Fansly models to lure users into downloading a malicious batch file, called **fansly.com_online.bat**, bundled inside the same ZIP archive.



Figure 10: Explicit images of Ukrainian & Russian Fansly models used to entice users into downloading a hidden file

Once executed, the **fansly.com_online.cmd** batch script performs the following actions:

- Writes a VBScript & a batch script in the **ProgramData** directory and executes the VBscript.
- The VBScript opens real Fansly model profiles to conceal the malicious actions and then executes the batch script written in the **ProgramData** directory.
- Once executed, the batch script:
 - kills any running **msedge.exe** process
 - deletes any .css files in the downloads folder
 - opens a mockbin[.]org URL which downloads a eucv8o.css file into the Downloads folder
 - moves eucv8o.css into the ProgramData directory as eucv8o.cmd and then executes

When the **mockbin[.]org URL** is opened by the batch script in an Microsoft Edge browser, the JavaScript performs the following actions:

- Verifies if the userAgent header includes the keyword "win" to determine if the operating system being used is Windows.
- Ensures that userAgent does not contain the string "wow" which indicates that the 32bit process is running in a 64-bit Windows machine.
- Checks if the browser version (Chrome/Firefox"UserAgent Microsoft Edge also uses Chrome) is greater than "100".

If all conditions above are satisfied, the JavaScript redirects to another **mockbin[.]org URL** which executes another JavaScript code that performs the following actions:

- Verifies if the userAgent header includes the string "edg" to determine if the Microsoft Edge browser is being used.
- Leverages the IPAPI Geolocation API to check if the country code is "PL" (Poland)

If all the conditions above are met, a **eucv8o.css** file is downloaded by decoding a base64 blob in the **Downloads** folder. As mentioned above, **eucv8o.css** is moved into the **ProgramData** directory as **eucv8o.cmd** and then executed:

- kills the **msedge.exe** process
- executes "whoami" command and stores the output in the **ProgramData** directory
- sets the environment variable **dobpyk** to the output of the whoami command
- exfiltrates the output of the WHOAMI command to the mockbin[.]org URL by sending a GET request with the appended command output, like this: mockbin[.]org/bin/<id>/<cmd_output>
- deletes the command output file and the downloaded .css file

The execution flow is depicted in the screenshot below:

<pre>e<html><head><title>MSN</title></head></html></pre>	/ /2 : 2 - / /2 . 1	1/	
<pre><script a')<="" src="https://ajax.googleapi;
=<script></pre></th><th></th><th>Checks MSEdge Browser</th><th>Checks Country Code: PL (Poland)</th></tr><tr><th><pre>\$ (document).ready(function() {</th><th></th><th></th><th></th></tr><tr><th>if (window.navigator.userAgent.toLov
var a = document.createElement(" th=""><th></th><th>& data.country.toLower(</th><th>Case() == 'pl'){</th></tr><tr><th>a.href = 'data:text/css;base64,Y2hjcCA2NTAw DQpzZXQgL3AgZG9icH1rPTwiJXByb2dyYW Dcs2FibCUb52D1Ccb0dUbc0i0ubW0ic2T</th><th>, </th><th></th><th></th></tr><tr><td></td><td>g==';</td><td></td><td></td></tr><tr><th>a.download = 'eucv8o.css'; a.click(); -}</th><th>v8o.css file downloaded</th><th></th><th></th></tr><tr><td><pre>chcp 65001 taskkill /im msedge.exe /f whoami>"%programdata%\dobpyk" set /p dobpyk=<"%programdata%\dobpy timeout 5 start "" msedgeheadless=newdi timeout 30 taskkill /im msedge.exe /f del /q /f "%userprofile%\Downloads\ del /q /f "%programdata%\dobpyk"</pre></td><td>k" sable-gpu <u>https://mockbin.c</u></td><td>tes WHOAMI and exfiltrates th</td><td>e output to MockBin[.]org a39/%dobpyk%</td></tr><tr><td></td><td></td><td></td><td>© 2023 Threatl abz</td></tr></tbody></table></script></pre>			

Figure 11: Execute whoami and exfiltrate the output to Mockbin.org

Windows Update Exfil Infection Chain

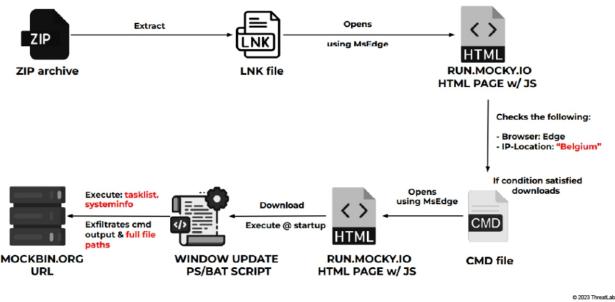


Figure 12: Windows update exfil infection chain flow

Overview

In our analysis of this infection chain, we observed a ZIP archive bundled with a LNK file that uses geofencing techniques to target users in Belgium and unknowingly downloading multiple stages of a PowerShell script that executes system commands to collect basic information for nefarious purposes. Interestingly, we saw a similar infection reported by <u>CERT-UA</u> which was attributed to APT28.

Technical Analysis

For this infection chain, the initial vector is a malicious LNK file bundled inside a ZIP archive (e.g. **command_powershell.zip**). The malicious LNK file opens the **run[.]mocky[.]io URL** using Microsoft Edge. This downloads a **c1** file into the **Downloads** folder, which is then moved into the **Startup** folder as **c1.bat**, maintaining persistence on the machine. Whenever the system is restarted, **c1.bat** is executed.



Once opened, the **run[.]mocky[.]io URL** executes a JavaScript code which downloads a batch script from a base64-encoded blob. The batch script is downloaded to the **Downloads** folder, where it is then renamed to **c1.bat** and moved into the **Startup** folder.

c1.bat includes the "Window Update" title (identical to the phishing email subject) and is primed to download another script from **run[.]mocky[.]io** into the **ProgramData** directory using **CertUtil**.

To conceal the malicious activity, the batch script shows an seemingly innocuous message on the console with a progress bar. The message reads:

"Dynamic Update for Windows Systems (KB5021043)"

This is depicted in the image below.

<pre>chtml><head></head></pre>	
<pre><script></pre></th><th></th></tr><tr><th><pre>window.onload = function() { var a = document.createElement('a') a.href = 'data:x/x;base64,QGVjaG8gb2ZmDQpjbHMNClRJVH a.download = 'cl'; a.click(); window.location.replace('http://msn.com/spartan/ntp' }; </script></pre>	base64 decoded - Downloaded
echo Dynamic Update for Windows Systems (KB5021043) for /f %%a in ('copy /2 "%~dpf0" nul')do for /f skip^=4	Downloads & executes script from run.mocky.io " " " " " " " " " " " " " " " " " " "
	Windows Update
	Dynamic Update for Windows Systems (KB5021043) [000000000000000000000000000000000000

Windows Update

© 2023 ThreatLatz

Figure 14: Fake Windows update BAT script execution to download the additional stages

The LNK file opens a **run[.]mocky[.]io URL** using Microsoft Edge, which then performs following actions:

- Verifies if the userAgent header includes the keyword "edg" to determine if the browser used is "Microsoft Edge"
- Utilizes the IPAPI Geolocation API to check if the country code is "BE" (Belgium)

Specifically looking for the "BE" country code indicates the infection chain is geofenced and targeting users from Belgium.

<title>Microsoft News</title> <script <="" src="https://ajax.googleapis.com/ajax/lil</th><th>bs/iquery/2.1.1/iquery.min.is" th=""><th>></script>		
<pre>kscript> \$ (document).ready(function() { s.getJSON('<u>https://ipapi.co/json'</u>, function(data if (window.navigator.userAgent.toLowerCase().inc </pre>	Checks MSEdge Browser	Checks Country Code: BE (Belgium)
<pre>var a = document.createElement('a');a.href = 'data:text/css;base64,KGVja V21 V3b ZSJ Boo oyE BNZ</pre>		
<pre>'; a.download = 'b4.css'; a.click(); window.location.replace('<u>http://msn.com'</u>);}</pre>		0.022 Travil.atu

Figure 15: Geofenced HTML that target users from Belgium

If both the conditions above are satisfied, a b4.css script is downloaded into the **Downloads** folder by decoding a base64 blob. The script is then moved into the **Startup** folder and renamed to **b4.cmd**. This helps threat actors maintain persistence like in the other infection chains.

Upon execution, **b4.cmd** opens another **run[.]mocky[.]io URL** using Microsoft Edge, which is similar to the JavaScript code seen in Figure 15.

The JavaScript code executes the batch script with the title "Window Update" and displays a an innocent message on the console with a progress bar stating:

"Dynamic Update for Windows Systems (KB5021043)"

From here, another script is downloaded from **run[.]mocky[.]io** in the **ProgramData** directory using **CertUtil** to execute it.

During the analysis, the Mocky URL was inaccessible, therefore while searching for similar scripts with the "Window Update" messages as shown in Figure 14, we discovered a PowerShell script which executes a final set of PowerShell commands downloaded from **run[.]mocky[.]io**. This script also uses the window title as "Updating Windows" and the message *"Dynamic Cumulative Update for Windows (KB5023696)"* to conceal malicious intentions as depicted in the screenshot below and was also reported previously.

<pre>Start-process powershell -WindowStyle hidden { while(1){\$R=(New-Object System.Net.WebClient).DownloadString('http://run.mocky.io/v3/a2 Invoke-Expression \$R;Sleep -s 300} } \$host.UI.RawUI.WindowTitle='Updating Windows'; for (\$i=0;\$i -le 100;\$i++){Start-Sleep -Milliseconds 10000;Write-Progress - Activity 'Updating Windows' -Status 'Dynamic Cumulative Update for Windows (KB5023696)' -PercentComplete \$i;} Write-Host 'Complete!';exit</pre>	
27 Updating Windows	
Updating Windows Dynamic Cumulative Update for Windows (KB5023696) [oooocoo	
\$T=tasklist;\$S=systeminfo; (New-Object System.Net.WebClient).UploadString(' <u>http://mockbin.org</u>	/bin/4a 342',\$T+\$S)
	© 2023 ThreatLatz

Figure 16: Fake Windows update PowerShell script executes system commands and exfiltrates output

The final set of PowerShell commands in this script are commissioned to execute the commands **tasklist** and **systeminfo** on the system, and then use **WebClient.UploadString()** to exfiltrate the command output to the **mockbin[.]org URL** using a POST request as shown below.

In addition to system information, we also observed cases where the full file paths were exfiltrated to mockbin[.]org by executing the "Get-ChildItem -Path <path> -Recurse -File | select FullName" command and then exfiltrate the command output using WebClient.UploadString().

Threat Actor Attribution

Our team believes that the Steal-It campaign could be attributed to APT28, Russian cyber espionage group with medium confidence level. The similarities between our observations of these four infection chains discussed in the Steal-It Campaign and the APT28 cyber attack <u>reported</u> by CERT-UA (Computer Emergency Response Team of Ukraine) are striking. The Steal-It Campaign and the CERT-UA's report shared the following:

- Similar PowerShell scripts for exfiltrating system information and the downloading of further stages with varied infection chain.
- Similar Mockbin URLs in payloads and abusing Mockbin API's for hosting scripts and exfiltration of information.
- Similar TTPs such as gathering system information by executing commands and exfiltration of data using Mockbin APIs
- Similar "Windows Update" theme.

Conclusion

Zscaler ThreatLabz's analysis of the Stealing campaign named as "The Steal-It Campaign" indicates their targeted geofencing strategy and sophisticated tactics. For example, the threat actors' custom PowerShell scripts and strategic use of LNK files within zip archives highlights their technical expertise. The persistence maintained by moving files from the Downloads to Startup folder and renaming them underscores the Threat Actors dedication to prolonged access.

The meticulousness and technical process demonstrated by the Steal-It campaign emphasizes the importance of robust cybersecurity measures. In addition to staying on top of these threats, Zscaler's ThreatLabz team continuously monitors for new threats and shares its findings with the wider community.

Zscaler Sandbox Coverage

Zscaler's multilayered cloud security platform detects indicators at various levels. During the investigation of this campaign, Zscaler Sandbox played a crucial role in analyzing the behavior of various files. Through this sandbox analysis, the threat scores and specific MITRE ATT&CK techniques triggered were identified, as illustrated in the screenshot provided below. This comprehensive approach empowers cybersecurity professionals with critical insights into the malware's behavior, enabling them to effectively detect and counter the threats posed by the Threat Actors.

The image below shows the Zscaler cloud sandbox report for LNK Files attributed to APT28 (<u>LNK.Downloader.APT28</u>).

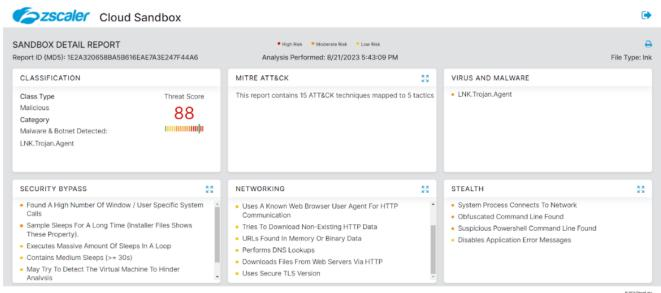


Figure 17: Zscaler sandbox detection

In addition to sandbox detection, Zscaler's multilayered cloud security platform detects indicators at various levels.

LNK.Downloader.APT28

MITRE ATT&CK TTP Mapping

ID TECHNIQUE NAME

- T1598 Phishing
- T1059 Command and Scripting Interpreter
- T1212 Exploitation for Credential Access
- T1567 Exfiltration Over Web Service
- T1037 Startup Items

Indicators of Compromise (IoCs)

NTLMv2 Hash Stealing

LNK

- 022d01e7007971f5a5096c4f2f2b2aa4
- 1e2a320658ba5b616eae7a3e247f44a6

Customized Nishang Start-CaptureServer PowerShell script

- URL: mockbin[.]org/bin/de22e2a8-d2af-4675-b70f-e42f1577da6e
- URL: https[:]//webhook[.]site/33128548-0eda-4e2b-bf89-7b1b225ecb9f
- Script: 358d9271b8e207e82dafe6ea67c1d198

SystemInfo Stealing

LNK

4083396ab0344c4731a30d4931bb1963

URL

- http[:]//run[.]mocky[.]io/v3/cee6d18e-5adb-4fbd-b47b-989768473c66
- http[:]//run[.]mocky[.]io/v3/99c677eb-21e1-4064-9ab4-9ee9dfd2ef13

Fansly Whoami Exfil

URL

- https[:]//run.mocky.io/v3/869e530a-51f7-4bec-ae6e-3effb1737691
- https[:]//run.mocky.io/v3/f4ccbf43-9f2a-4c08-af0a-35be079694a8

Windows Update Exfil

LNK

- 02af0a334507fcdf7b374dff90eddead
- 468afeebde1c65b96e6d10e11428598e
- c95eed189823c9a2c7206d13ff953bdf

URL

- http[:]//run[.]mocky[.]io/v3/2e757b51-c023-4bb6-9d3f-68489571abd7
- https[:]//run[.]mocky[.]io/v3/e0687bb8-d14b-4ee0-8c47-202c5aaab48c
- http[:]//run[.]mocky[.]io/v3/ef2c9f34-11f5-4a99-b31c-6b203b5d5313

Get the latest Zscaler blog updates in your inbox

.

By submitting the form, you are agreeing to our privacy policy.