Objective-See's Blog

objective-see.org/blog/blog 0x73.html

Ironing out (the macOS) details of a Smooth Operator (Part I)

The 3CX supply chain attack, gives us an opportunity to analyze a trojanized macOS application

by: Patrick Wardle / March 29, 2023

Want to play along?

As "Sharing is Caring" I've uploaded the malicious dynamic library libffmpeg.dylib to our public macOS malware collection. The password is: infect3d

...please though, don't infect yourself!

Background

Earlier today, several vendors uncovered a massive supply chain attack, spreading malware dubbed SmoothOperator:

Earlier today @CrowdStrike reported a supply chain attack targeting the 3CX Voice Over Internet Protocol (VOIP) Windows desktop client.

- 600,000 companies use it
- 12,000,000 users
- <u>@Sophos</u> has identified a MacOS variant infected
- Currently attributed to Lazarus Group
- vx-underground (@vxunderground) March 30, 2023

For details on the supply chain attack, affecting 3CX, you can read the following:

- "CrowdStrike Falcon Platform Detects and Prevents Active Intrusion Campaign <u>Targeting 3CXDesktopApp Customers</u>"
- "SmoothOperator | Ongoing Campaign Trojanizes 3CXDesktopApp in Supply Chain Attack"
- "3CX users under DLL-sideloading attack: What you need to know"

While these analyses were a great start, they all were missing one very important piece! Details on the macoS infection and the specific malicious component(s).

Specifically, though the reports noted 3CX's macOS application may have been trojanized this was not conclusively confirmed, with one vendor noting, "at this time, we cannot confirm that the Mac installer is similarly trojanized".

...sounds like its up to us to get to the bottom on this!

Triage

The <u>CrowdStrike report</u> noted that they had seen malicious macOS activity emanating from 3CX's macOS application ...and were kind enough to provide a name and hash of a disk image they believed was infected. This was the key to starting our investigation, so a big thanks to them!

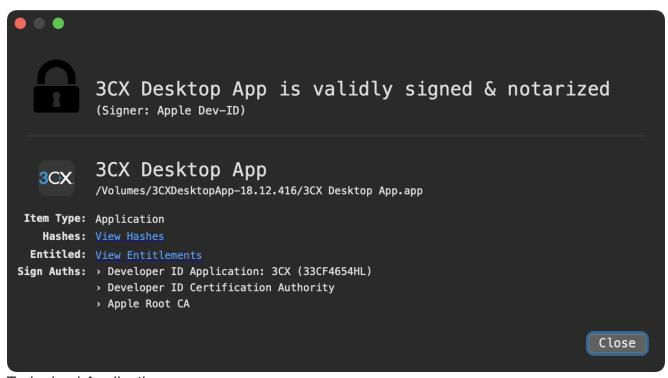
We'll start with this disk image, 3CXDesktopApp-18.12.416.dmg (SHA-1: 3DC840D32CE86CEBF657B17CEF62814646BA8E98):



Trojanized Disk Image?

As you can see, it contains a single application, named "3CX Desktop App".

If we check its code-signing information, we can see not only is it validly signed by the 3CX developer, but also **notarized** by Apple! The latter means Apple checked it for malware "and none was detected" ... yikes!



Trojanized Application

Notarization means the application will be allowed to run on recent versions of macOS, with the OS not blocking it.

Update: Apple has now revoked the code-signing certifiate, meaning the item's notarization is rescinded.

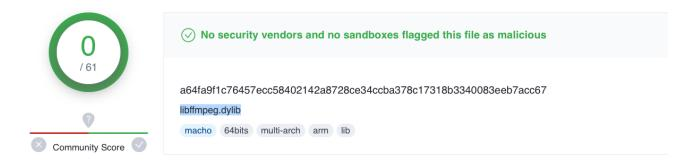
...at this point, if I'm being honest, the thought crossed my mind that maybe the reason none of the vendors (with their millions of dollars and large malware analysis teams) hadn't detailed the macOS trojanization mechanism was because there wasn't one? I mean, Apple had notarized the application, which in a way is giving it their sample of approval.

I brushed this thought aside and kept digging ...which as the application was almost 400mb, was no trivial task.

```
% du -h /Volumes/3CXDesktopApp-18.12.416/3CX\ Desktop\ App.app
...
381M /Volumes/3CXDesktopApp-18.12.416/3CX Desktop App.app
```

I (eventually) came across a binary named libffmpeg.dylib buried deep within the App's Contents/Frameworks/Electron\ Framework.framework/Versions/A/Libraries directory.

Its SHA-1 hash is 769383fc65d1386dd141c960c9970114547da0c2, and it was <u>uploaded to</u> VirusTotal early today where it was not flagged by any of the AV engines as being malicious:



A malicious dynamic library?

Using the file command, we see it's a Mach-O universal binary with 2 architectures: x86_64 & arm64:

```
% file 3CX\ Desktop\ App.app/Contents/Frameworks/Electron\
Framework.framework/Versions/A/Libraries/libffmpeg.dylib
```

libffmpeg.dylib: Mach-O universal binary with 2 architectures: [x86_64:Mach-O 64-bit dynamically linked shared library x86_64] [arm64]

```
libffmpeg.dylib: Mach-O 64-bit dynamically linked shared library x86_64 libffmpeg.dylib: Mach-O 64-bit dynamically linked shared library arm64
```

A quick triage of this binary revealed XOR loops, timing checks, dynamically resolved APIs, and string obfuscations ...all shady! ••

Time to dig deeper!

Analysis of libffmpeg.dylib

In this section we'll analyze the malicious logic of the libffmpeg.dylib binary. We'll focus on the Intel (x86_64) versions as the Arm version doesn't appear to be infected!

Worth noting that the Intel version can still run on Apple Silicon sytems, if Rosetta is installed.

At the start of the Intel version, a thread is spawned via a function called run_avcodec This kicks off a (thread) function at 0x48430:

```
EntryPoint:
0x000000000004b180
                           xor
                                      eax, eax
0x000000000004b182
                           jmp
                                      _run_avcodec
_run_avcodec:
0x0000000000048400
                            push
                                       rax
0x0000000000048401
                            movabs
                                       rax, 0xaaaaaaaaaaaaaaa
0x000000000004840b
                            mov
                                       rdi, rsp
0x000000000004840e
                                       qword [rdi], rax
                            mov
                                       rdx, qword [sub_48430]
0x0000000000048411
                            lea
0x0000000000048418
                                       esi, esi
                            xor
0x000000000004841a
                            xor
                                       ecx, ecx
0x0000000000004841c
                            call
                                       imp___stubs__pthread_create
```

The function at 0x48430 (named sub_48430 in the disassembly) is where things get interesting!

A quick triage of this function shows that its rather massive but more importantly contains various anti-analysis approaches aimed at thwarting static analysis. For example here is a snippet of decompilation showing a string begin de-XOR'd:

```
do {
    *(int8_t *)(rsp + rax + 0x1b40) = *(int8_t *)(rsp + rax + 0x1b40) ^ 0x7a;
    rax = rax + 0x1;
} while (rax != 0x32);
```

Clearly, it is not trivial to understand this solely via static analysis, so let's leverage dynamic analysis (read: use a debugger).

Debugging a dynamic library is a bit tricky, as it can't be executed in a standalone manner. Not to worry, we can whip up a simple loader that will load it (or any passed in dylib) via the dlopen API:

```
#import <dlfcn.h>
#import <Foundation/Foundation.h>

int main(int argc, const char * argv[]) {
    void * handle = dlopen(argv[1], RTLD_LOCAL | RTLD_LAZY);
    dispatch_main();
    return 0;
}
```

Once this is compiled (as an x86_64 program, as we want to debug the x86_64 version of libffmpeg.dylib), we launch it via the lldb debugger:

We can then run the loader (dlopen_x64) via a debugger passing in the malicious dylib libffmpeg.dylib.

Setting a breakpoint on pthread_create allows the debugger to break right before the thread function of interest to us, is executed. This is important as we don't know exactly where the library will be loaded in memory (and thus can't initially set a breakpoint on the address of the thread function).

```
% lldb dlopen_x64 libffmpeg.dylib
...
(lldb) b pthread_create
(lldb) run

Process 21118 stopped
* thread #1, queue = 'com.apple.main-thread', stop reason = breakpoint 1.1
    frame #0: 0x00007ff81c81c445 libsystem_pthread.dylib`pthread_create
libsystem_pthread.dylib`pthread_create:
-> 0x7ff81c81c445 <+0>: xorl %r8d, %r8d
```

Once broken we can use the <u>image list</u> debugger command to find the address that the <u>libffmpeg.dylib</u> library is loaded, and from this, the address of the thread function. Then, we can set a breakpoint such the debugger will break once its about to be executed.

Hooray, now we're in the debugger at the start of the thread function ...let's start stepping through it. We won't go through all its details, but instead highlight, well, highlights!

First, it de-XORs components to build the following path: ~/Library/Application Support/3CX Desktop App/.session-lock. It then attempts to open this file via the open API. (In the debugger the RDI register will hold the first argument (the file name) passed to open):

```
Target 0: (dlopen_x64) stopped.
(lldb) x/s 0x3041946f0
0x3041946f0: "%s/Library/Application Support/3CX Desktop App/%s"
...
libffmpeg.dylib`___lldb_unnamed_symbol1736:
-> 0x10a0484f5 <+341>: callq 0x10a208858 ; symbol stub for: open
Target 0: (dlopen_x64) stopped.
(lldb) x/s $rdi
0x304193ee0: "/Users/patrick/Library/Application Support/3CX Desktop App/.session-lock"
```

If this file does not exist the function will exit (so we'll create a blank file here, so we can keep debugging).

The function then executes logic to query the host to get the OS version, computer name, etc, etc. On my machine (macOS 13.3), once it has gathered this information and concatenated it together it looks something like this: "13.3;Patricks-MacBook-Pro.local;6180;14".

It then generates a unique identifier (UUID) and write this out to a file named .main_storage also in the ~/Library/Application Support/3CX Desktop App/ directory:

This file is "encrypted" with the XOR key 0x7a.

After various anti-debugging logic (e.g. timing checks) it builds a URL to query. We can easily dump this in the debugger to reveal that it is https://pbxsources.com/queue:

```
...
Process 18702 stopped

(lldb) po $rax
https://pbxsources.com/queue
```

The domain pbxsources.com is listed by various vendors as an IoC to detect the Windows variant of this malware.

It's not surprising the macOS variant used the same network infrastructure.

After setting a static user-agent (Mozilla/5.0 (Windows NT 10.0; Win64; x64)

AppleWebKit/537.36 (KHTML, like Gecko) Chrome/108.0.5359.128 Safari/537.36) and adding various host info as HTTP headers, it connects out to the decrypted URL.

Unfortunately the URL the malware is trying to reach (pbxsources.com) is now offline:

```
% nslookup pbxsources.com
Server: 1.1.1.1
Address: 1.1.1.1#53

** server can't find pbxsources.com: NXDOMAIN
```

...so the malware doesn't get the HTTP 200 OK it wants, and thus goes off to snooze.

```
rax = strcmp(var_23F8, "200");
...
//no match?
do {
     time(rbp);
     if (0x0 >= r14) {
         break;
     }
     sleep(0xa);
} while (true);
```

As the C&C server is offline, our dynamic analysis comes to an end. But that's ok! Continued static analysis appears to show the malware expects to download a 2nd-stage payload. This appears to be saved as a file named UpdateAgent (in the Application Support/3CX Desktop App/ directory)

In the annotated decompilation, you can see that once the file is written out, the malware sets it to be executable (via chmod), then executes it via the popen API:

```
//write out 2nd-stage payload
// path (likely): "UpdateAgent"
rax = fopen$DARWIN_EXTSN(r13, "wb");
fwrite(var_23F8 + 0x4, 0xfffffffffffffffff, 0x1, rax);
fflush(rax);
fclose(rax);

//make +x
chmod(r13, 0x1ed);

//add ""> /dev/null"
sprintf(r12, rbp);
popen$DARWIN_EXTSN(r12, "r");
```

I don't have access to this binary, what it does is a mystery.

Detection

Let's end by talking how to detect the macOS variant of the SmoothOperator malware.

First some IoCs (with the caveat that I don't know what "3CX Desktop App.app" normally does, but as we saw, the malicious library, libffmpeg.dylib, interacts w/ the following files)

File based IoCs (found in ~/Library/Application Support/3CX Desktop App/)

- UpdateAgent
- .main_storage
- .session-lock

In terms of domains the malware will attempt to connect to, we can, as noted by Snorre Fagerland on Twitter, simply de-XOR the entire libffmpeg.dylib binary with the key 0x7a to recover a comprehensive list

Thanks for this! Concur on the xor - if people want a whole heap of indicators, just xor the entire file with 0x7a and see what falls out. <u>pic.twitter.com/XNMfDyYr1I</u>

— Snorre Fagerland (@fstenv) March 30, 2023

Embedded Domains:

- officestoragebox.com/api/biosync
- visualstudiofactory.com/groupcore
- azuredeploystore.com/cloud/images
- msstorageboxes.com/xbox
- officeaddons.com/quality
- sourceslabs.com/status
- zacharryblogs.com/xmlquery
- pbxcloudeservices.com/network
- pbxphonenetwork.com/phone
- akamaitechcloudservices.com/v2/fileapi
- azureonlinestorage.com/google/storage
- msedgepackageinfo.com/ms-webview
- glcloudservice.com/v1/status
- pbxsources.com/queue
- www.3cx.com/blog/event-trainings/

This list of URLs appear to be same as Window variant.

Conclusion


Today we added a missing puzzle piece to the 3CX supply chain attack. Here, for the first time we uncovered the trojanization component of the macOS component! Moreover, we thoroughly analyzed this component, while providing IoCs for detection.

Now I'm off to hunt for that 2nd-stage payload (and to sleep) Y'all stay safe!

Update, I was able to get my hands on a 2nd-stage payload, and have now published a new blog on it.

Ironing out (the macOS) details of a Smooth Operator (Part II)

Interested in Mac Malware Analysis Techniques?



You're in luck, as I've written a book on this topic! It's 100% free online while all royalties from sale of the printed version donated to the Objective-See Foundation.

The Art Of Mac Malware, Vol. 0x1: Analysis



Or, come attend our macOS security conference, "Objective by the Sea" v6.0 in sunny Spain! ...where I'm teaching a class on Mac Malware Detection & Analysis

Sign up for the The Art of Mac Malware training.