Symbiote: A New, Nearly-Impossible-to-Detect Linux Threat

Dr. Joakim Kennedy, The BlackBerry Research & Intelligence Team :: 6/9/2022



This research is a joint effort between Joakim Kennedy, Security Researcher at Intezer, and the BlackBerry Research & Intelligence Team. It can be found on the Intezer blog here as well.

In biology, a *symbiote* is an organism that lives in symbiosis with another organism. The symbiosis can be mutually beneficial to both organisms, but sometimes it can be parasitic when one benefits and the other is harmed. A few months back, we discovered a new, undetected malware that acts in this parasitic nature affecting Linux® operating systems. We have aptly named this malware Symbiote.

What makes Symbiote different from other Linux malware that we usually come across, is that it needs to infect other running processes to inflict damage on infected machines. Instead of being a standalone executable file that is run to infect a machine, it is a shared object (SO) library that is loaded into all running processes using LD_PRELOAD (T1574.006), and parasitically infects the machine. Once it has infected all the running processes, it provides the threat actor with rootkit functionality, the ability to harvest credentials, and remote access capability.

The Birth of a Symbiote

Our earliest detection of Symbiote is from November 2021, and it appears to have been written to target the **financial sector** in **Latin America**. Once the malware has infected a machine, it hides itself and any

other malware used by the threat actor, making infections very hard to detect. Performing live forensics on an infected machine may not turn anything up since all the file, processes, and network artifacts are hidden by the malware. In addition to the rootkit capability, the malware provides a backdoor for the threat actor to log in as any user on the machine with a hardcoded password, and to execute commands with the highest privileges.

Since it is extremely evasive, a Symbiote infection is likely to "fly under the radar." In our research, we haven't found enough evidence to determine whether Symbiote is being used in highly targeted or broad attacks.

One interesting technical aspect of Symbiote is its Berkeley Packet Filter (BPF) hooking functionality. Symbiote is not the first Linux malware to use BPF. For example, an advanced backdoor <u>attributed</u> to the <u>Equation Group</u> has been using BPF for covert communication. However, Symbiote utilizes BPF to hide malicious network traffic on an infected machine.

When an administrator starts any packet capture tool on the infected machine, BPF bytecode is injected into the kernel that defines which packets should be captured. In this process, Symbiote adds its bytecode first so it can filter out network traffic that it doesn't want the packet-capturing software to see.

Evasion Techniques

Symbiote is very stealthy. The malware is designed to be loaded by the linker via the **LD_PRELOAD** directive. This allows it to be loaded before any other shared objects. Since it is loaded first, it can "hijack the imports" from the other library files loaded for the application.

Symbiote uses this to hide its presence on the machine by hooking **libc** and **libpcap** functions. The image below shows a summary of the malware's evasions.

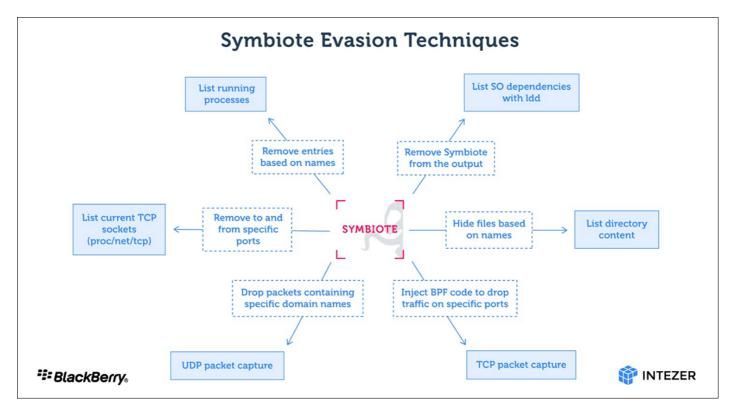


Figure 1: Symbiote evasion techniques

Host Activity

The Symbiote malware, in addition to hiding its own presence on the machine, also hides other files related to malware likely deployed with it. Within the binary, there is a file list that is RC4 encrypted. When hooked functions are called, the malware first dynamically loads libc and calls the original function. This logic is used in all hooked functions. An example is shown in Figure 2 below.

```
(int64_t arg1);
; var int64_t var_18h @ rbp-0x18
; var int64_t var_10h @ rbp-0x10
; var uint32_t var_8h @ rbp-0x8
; arg int64_t arg1 @ rdi
                               mov rbp, rsp
                4889e5
0x0000d9a0
                4883ec20
                               mov qword [var_18h], rdi
0x0000d9a4
                48897de8
                488b05814120. mov rax, qword [obj.orig_readdir.10823]
0x0000d9af
                4885c0
                               jne 0xd9ed
0x0000d9b2
                488b05852b00. mov rax, qword [0x00010540]
0x0000d9b4
0x0000d9bb
                488945f0
                               mov qword [var_10h], rax
                488d45f0
                               lea rax, [var_10h]
                               mov edx,
0x0000d9c3
                ba07000000
                               mov rsi, rax
0x0000d9c8
                4889c6
                488d3d1c2300. lea rdi, [0x0000fcee]
0x0000d9cb
0x0000d9d2
                e84547ff
                               call sym.rc4
0x0000d9d7
                4889c6
                               mov rsi, rax
                               mov rdi, 0xfffffffffffffff
                48c7c7ffff
0x0000d9da
0x0000d9e1
                e872451
                               call sym.imp.dlsym
                488905434120. mov qword [obj.orig_readdir.10823], rax
0x0000d9e6
                48c745f80000. mov qword [var_8h], 0
```

Figure 2: Logic for resolving readdir from libc

If the calling application is trying to access a file or folder under **/proc**, the malware scrubs the output from process names that are on its list. The process names in the list below were extracted from the samples we have discovered.

- certbotx64
- certbotx86
- javautils
- javaserverx64
- javaclientex64
- javanodex86

If the calling application is not trying to access something under **/proc**, the malware instead scrubs the result from a file list. The files extracted from all the samples we examined are shown in the list below. Some of the file names match those used by Symbiote, while others match names of files suspected to be tools used by the threat actor on the infected machine. The list includes the following files.

- · apache2start
- apache2stop
- profiles.php
- 404erro.php
- javaserverx64

- javaclientex64
- javanodex86
- liblinux.so
- java.h
- · open.h
- mpt86.h
- sqlsearch.php
- indexq.php
- mt64.so
- · certbot.h
- · cert.h
- certbotx64
- certbotx86
- javautils
- · search.so

One consequence of Symbiote being loaded into processes via **LD_PRELOAD** is that tools like **Idd**, a utility that prints the shared libraries required by each program, will list the malware as a loaded object. To counter this, the malware hooks **execve** and looks for calls to this function with the environment variable **LD_TRACE_LOADED_OBJECTS** set to 1. To understand why, it's worth looking at the manual page for **Idd**:

In the usual case, Idd invokes the standard dynamic linker (see Id.so(8)) with the LD_TRACE_LOADED_OBJECTS environment variable set to 1. This causes the dynamic linker to inspect the program's dynamic dependencies, and find (according to the rules described in Id.so(8)) and load the objects that satisfy those dependencies. For each dependency, Idd displays the location of the matching object and the (hexadecimal) address at which it is loaded. (The linux-vdso and Id-linux shared dependencies are special; see vdso(7) and Id.so(8).)

When the malware detects this, it executes the loader as **Idd** does, but it scrubs its own entry from the result.

Network Activity

Symbiote also has functionality to hide network activity on the infected machine. It uses three different methods to accomplish this. The first method involves hooking **fopen** and **fopen64**. If the calling application tries to open **/proc/net/tcp**, the malware creates a temp file and copies the first line to that file. After that, it scans each line for the presence of specific ports. If the malware finds a port it's searching for on a line it's scanning, it skips to the next line. Otherwise, the line is written to the temp file. Once the original file has been completely processed, the malware closes the file and returns the file descriptor of the temp file back to the caller.

Essentially, this gives the calling process a scrubbed result, which excludes all entries of the network connections that the malware wants to hide.

The second method Symbiote uses to hide its network activity is by hijacking any injected packet filtering bytecode. The Linux kernel uses extended Berkeley Packet Filter (eBPF) to allow packet filtering based

on rules provided from a userland process. The filtering rule is provided as eBPF bytecode that the kernel executes on a virtual machine (VM). This minimizes the context switching between kernel and userland, providing a performance boost since the kernel performs the filtering directly.

If an application on the infected machine tries to perform packet filtering with eBPF, Symbiote hijacks the filtering process. First, it hooks the **libc** function **setsockopt**. If the function is called with the option **SO_ATTACH_FILTER**, which is used to perform packet filtering on a socket, it prepends its own bytecode before the eBPF code provided by the calling application.

Code Snippet 1 shows an annotated version of the bytecode injected by one of the Symbiote samples. The bytecode "drops" if they match the following conditions:

- IPv6 (TCP or SCTP) and src port (43253 or 43753 or 63424 or 26424)
- IPv6 (TCP or SCTP) and dst port 43253
- IPv4 (TCP or SCTP) and src port (43253 or 43753 or 63424 or 26424)
- IPv4 (TCP or SCTP) and dst port (43253 or 43753 or 63424 or 26424)

While this bytecode only drops packets based on ports, we have also observed filtering of traffic based on IPv4 addresses. In all cases, the filtering operates on both inbound and outbound traffic from the machine, to hide both directions of the traffic. If the conditions are not met, it just jumps to the start of the bytecode provided by the calling application.

The bytecode extracted from one of the samples, as shown in Code Snippet 1, consists of 32 instructions. This code can't be injected into the kernel on its own, because it assumes that more bytecode exists after it. There are a few jumps in this bytecode that skip to the beginning of the bytecode provided by the calling process. Without the caller's bytecode, the injected bytecode would jump out-of-bounds, which is not allowed by the kernel. Bytecode like this either has to be handwritten or by patching compiler generated-bytecode. Either option suggests that this malware was written by a skilled developer.

```
; Load Ether frame type from the packet.
0x00:
         0x28
                  00x0
                           0x00
                                    0x000c
                                                            0xc
                                                 ldabsh
; Jump if it's not IPv6 (0x86DD)
0x01:
         0x15
                  0x00
                           0x0b
                                    0x86dd
                                                 jeq
                                                        r0,
                                                                0x86dd,
+0, +0x0b
              (jump to 0xd)
; Load IPv6 next header into register.
0x02:
         0x30
                  0x00
                           0x00
                                    0x0014
                                                 ldabsb
                                                            0x14
; Short jump if SCTP
0x03:
         0x15
                  0x02
                           0x00
                                    0x0084
                                                        r0,
                                                                0x84,
                                                 jeq
+0x2
        (jump to 0x6)
                                ; SCTP
; Short jump if TCP
0x04:
         0x15
                  0 \times 01
                           00x0
                                    0x0006
                                                        r0,
                                                                0x6,
                                                 jeq
+0\times1
        (jump to 0x6)
                                     ; TCP
; Jump to original byte code if UDP
0x05:
         0x15
                  00x0
                                    0x0011
                           0x1a
                                                        r0,
                                                                0x11,
                                                 jeq
                               ; UDP
+0x1a
          (jump to 0x20)
 Load TCP src port into register.
```

```
0x06: 0x28 0x00 0x00 0x0036 Idabsh 0x36
; Jump to drop the packet if port 43253.
      0x15 0x17 0x00 0xa8f5
                                    jeq r0, 0xa8f5,
0x07:
     (jump to 0x1f); 43253
; Jump to drop the packet if port 43753.
0x08:
      0x15 0x16 0x00 0xaae9
                                    jeq r0, 0xaae9,
      (jump to 0x1f) ; 43753
+0x16
; Jump to drop the packet if port 63424.
0x09:
      0x15 0x15 0x00 0xf7c0
                                    jeq r0, 0xf7c0,
+0x15
      (jump to 0x1f) ; 63424
; Jump to drop the packet if port 26424.
      0x15 0x14 0x00 0x6738
                                    jeq r0, 0x6738,
0x0a:
+0x14 (jump to 0x1f) ; 26424
; Load TCP dst port into register.
                   0x00 0x0038 ldabsh 0x38
0x0b:
      0x28 0x00
; Jump to drop packet if port 43253 else jump to 0x1c.
     0x15 0x12
                   0x0f 0xa8f5
0x0c:
                                    jeg r0, 0xa8f5,
+0xf12 (jump to 0x1f) (jump to 0x1c); 43253
; Ether frame type check for IPv4 (0x0800)
            0x00
0x0d: 0x15
                   0x12 0x0800 jeq r0, 0x800,
+0x1200 (jump to 0x20)
; Load IPv4 next header field into register.
0x0e:
      0x30
             0x00
                   0x00 0x0017 ldabsb 0x17
; Short jump if SCTP.
                   0x00 0x0084
0x0f:
      0x15
            0x02
                                    jeq r0, 0x84,
      (jump to 0x12); SCTP
+0x2
; Short jump if TCP.
                   0x00 0x0006
0x10:
      0x15
             0x01
                                    jeq r0, 0x6,
      (jump to 0x12); TCP
+0x1
; Jump to original byte code if UDP.
0x11:
      0x15 0x00 0x0e 0x0011 jeq r0, 0x11,
      (jump to 0x20) ; UDP
+0xe00
; Load IPv4 flag into register.
      0x28
             0x00
                   0x00 0x0014 ldabsh 0x14
0x12:
; Jump to original byte code if flags are set.
0x13:
      0x45 0x0c 0x00 0x1fff jset r0, 0x1fff,
+0xc (jump to 0x20)
; Load Internet Header Length into x.
0x14:
     0xb1 0x00 0x00 0x000e ldxmsh 0x0e
; Load TCP src port into register.
            0x00 0x00 0x000e
                                    ldindh r0,
0x15: 0x48
                                                   0xe
; Jump to drop the packet if port 43253.
0x16:
      0x15
              0x08 0x00
                                    jeq r0, 0xa8f5,
+0v8 (jump to 0v1f) • 43253
```

```
(Jump to OAII) , 70200
 Jump to drop the packet if port 43753.
0x17:
         0x15
                  0x07
                           00x0
                                   0xaae9
                                                jea
                                                        r0,
                                                                0xaae9,
                            ; 43753
+0x7
         (jump to 0x1f)
; Jump to drop the packet if port 63424.
                  0x06
0x18:
         0x15
                           0x00
                                                        r0,
                                                                0xf7c0,
                                                jeq
+0x6
        (jump to 0x1f)
                            ; 63424
; Jump to drop the packet if port 26424.
0x19:
         0x15
                  0x05
                           0x00
                                                jeq
                                                        r0,
                                                                0x6738,
                            ; 26424
+0x5
         (jump to 0x1f)
; Load TCP dst port into register.
0x1a:
         0x48
                  0x00
                           0x00
                                   0x0010
                                                ldindh
                                                           r0,
                                                                   0x10
; Jump to drop the packet if port 43253.
         0x15
                  0x03
                           00x0
0x1b:
                                   0xa8f5
                                                        r0,
                                                                0xa8f5,
                                                jeq
+0x3
         (jump to 0x1f); 43253
; Jump to drop the packet if port 43753.
                  0x02
                           00x0
0x1c:
         0x15
                                   0xaae9
                                                        r0,
                                                                0xaae9,
                                                jeq
         (jump to 0x1f); 43753
+0x2
; Jump to drop the packet if port 63424.
0x1d:
         0x15
                  0x01
                           00x0
                                   0xf7c0
                                                        r0,
                                                               0xf7c0,
                                                jeq
+0x1
         (jump to 0x1f)
                            ; 63424
; Jump to drop packet if true otherwise jump to original byte code.
0x1e:
         0x15
                  0x00
                           0x01
                                   0x6738
                                                        r0,
                                                                0x6738,
                                                jeq
+0x100
           (jump to 0x20); 26424
; Drop packet by returning 0.
0x1f:
         0x06
                  0x00
                           0x00
                                   0x0000
                                                ret 0
0x20: // Original byte code.
```

Code Snippet 1: Annotated bytecode extracted from one of the Symbiote samples

The third method Symbiote uses to hide its network traffic is to hook **libpcap** functions. This method is used by the malware to filter out UDP traffic to domain names it has in a list. It hooks the functions **pcap_loop** and **pcap_stats** to accomplish this task. For each packet that is received, Symbiote checks the UDP payload for substrings of the domains it wants to filter out. If it finds a match, the malware ignores the packet and increments a counter. The **pcap_stats** uses this counter to "correct" the number of packets processed by subtracting the counter value from the true number of packets processed. If a packet payload does not contain any of the strings it has in its list, the original callback function is called. This method is used to filter out UDP packets, while the bytecode method is used to filter out TCP packets. By using all three of these methods, the malware ensures that all traffic is hidden.

Symbiote Objectives

The malware's objective, in addition to hiding malicious activity on the machine, is to harvest credentials and to provide remote access for the threat actor. The credential harvesting is performed by hooking the **libc read** function. If an **ssh** or **scp** process is calling the function, it captures the credentials. The

credentials are first encrypted with RC4 using an embedded key, and then written to a file. For example, one of the versions of the malware writes the captured credentials to the file /usr/include/certbot.h.

In addition to storing the credentials locally, the credentials are exfiltrated. The data is hex encoded and chunked up to be exfiltrated via DNS address (A) record requests to a domain name controlled by the threat actor. The A record request has the following format:

%PACKET NUMBER%.%MACHINE ID%.%HEX ENC PAYLOAD%.%DOMAIN NAME%

Code Snippet 2: Structure of DNS request used by Symbiote to exfiltrate data

The malware checks if the machine has a nameserver configured in /etc/resolv.conf. If it doesn't, Google's DNS (8.8.8.8) is used. Along with sending the request to the domain name, Symbiote also sends it as a UDP broadcast.

Remote access to the infected machine is achieved by hooking a few Linux Pluggable Authentication Module (PAM) functions. When a service tries to use PAM to authenticate a user, the malware checks the provided password against a hardcoded password. If the password provided is a match, the hooked function returns a success response. Since the hooks are in PAM, it allows the threat actor to authenticate to the machine with any service that uses PAM. This includes remote services such as Secure Shell (SSH).

If the entered password does not match the hardcoded password, the malware saves and exfiltrates it as part of its keylogging functionality. Additionally, the malware sends a DNS TXT record request to its command-and-control (C2) domain. The TXT record has the format of

%MACHINEID%.%C2_DOMAIN%. If it gets a response, the malware base64 decodes the content, checks if the content has been signed by a correct ed25519 private key, decrypts the content with RC4, and executes the shell script in a spawned bash process. This functionality can operate as a break-glass method for regaining access to the machine in case the normal process doesn't work.

Once the threat actor has authenticated to the infected machine, Symbiote provides a way for the actor to gain root privileges. When the shared object is first loaded, it checks for the environment variable **HTTP_SETTHIS**. If the variable is set with content, the malware changes the effective user and group ID to the root user, and then clears the variable before executing the content via the system command.

This process requires that the SO has the <u>setuid permission</u> flag set. Once the system command has exited, Symbiote also exits the process, to prevent the original process from executing. Figure 3 below shows the code executed. This allows for spawning a root shell by running **HTTP_SETTHIS="/bin/bash-p"/bin/true** as any user in a shell.

```
4889e5
0x00002370
                                      mov rbp, rsp
                    4883ec30
                                      sub rsp, 0x30
                                     mov dword [var_30h], 0x65ae821f
mov dword [var_2ch], 0xe2a27fca
                    c745d01f82ae.
                   c745d4ca7fa2.
                                                                                  ; HTTP_SETTHIS
                                     mov dword [var_28h], 0xc06f0791
mov byte [var_24h], 0
lea rax, [var_30h]
                   c745d891076f.
                   c645dc00
                    488d45d0
                   ba0c0000000
                                      mov edx,
                                                 0xc
                   4889c6
                                      mov rsi, rax
                   488d3d4bd900. lea rdi, sym.rc4_key
                   e874fdf
                                      call sym.rc4
                    4889c7
                                      mov rdi, rax
                   e8e8fa
                   e8e8faTTTT
488945f8
                                      call sym.imp.getenv
                                      mov qword [string], rax
                    48837df800
                                      cmp qword [string], 0
0x000023b9
                    746d
                                      je 0x2428
                   bf00000000
                                      mov edi, 0
                   e813fc
                                      call sym.imp.setgid
                                      mov edi, 0
                   bf00000000
                                      call sym.imp.setuid
                   e849f91
                   bf0a000000
                                      mov edi, 0xa
                   e8bff8
                                      call sym.imp.putchar
                   c745e01f82ae. mov dword [var_20h], 0x65ae821f
c745e4ca7fa2. mov dword [var_1ch], 0xe2a27fca
c745e891076f. mov dword [var_18h], 0xc06f0791
c645ec00 mov byte [var_14h], 0
488d45e0 lea rax, [var_20h]
                                                                                  ; HTTP_SETTHIS
                   ba0c000000
                                      mov edx, 0xc
                   4889c6
                                      mov rsi, rax
                   488d3de9d800. lea rdi, sym.rc4_key
                   e812fdf
                                      call sym.rc4
0x0000240a
                    4889c7
                                      mov rdi, rax
                   e856fb1
                                      call sym.imp.unsetenv
                    488b45f8
                                      mov rax, qword [string]
                    4889c7
                                      mov rdi, rax
                   e8aaf8
                                      call sym.imp.system
                                      mov edi, 0
                    bf00000000
0x00002423
                    e8c0f8
                                      call sym.imp._exit
```

Figure 3: Logic used to execute a command with root privileges

Network Infrastructure

The domain names used by the Symbiote malware are impersonating some major Brazilian banks. This suggests that these banks or their customers are the potential targets. Using the domain names utilized by the malware, we managed to uncover a related sample that was uploaded to VirusTotal with the name **certbotx64**. This file name matches one of those listed as a file to hide in one of the Symbiote samples we originally obtained. The file was identified as an open-source DNS tunneling tool called <u>dnscat2</u>.

The sample had a configuration in the binary that used the <code>git[.]bancodobrasil[.]dev</code> domain as its C2 server. During the months of February and March, this domain name resolved to an IP address that is linked to Njalla's Virtual Private Server (VPS) service. Passive DNS records showed that the same IP address was resolved to <code>ns1[.]cintepol[.]link</code> and <code>ns2[.]cintepol[.]link</code> a few months earlier. Cintepol is an <code>intelligence portal</code> provided by the Federal Police of Brazil. The portal allows police officers to access different databases provided by the federal police as part of their investigations. The nameserver used for this impersonating domain name was active from the middle of December 2021 to the end of January 2022.

Also starting in February of 2022, the name servers for the domain **caixa[.]wf** were pointing to another Njalla VPS IP. Figure 4 below shows a timeline of these events. In addition to the network infrastructure,

the timestamps of when the files were submitted to VirusTotal are included. These three Symbiote samples were uploaded by the same submitter from Brazil. It appears that the files were submitted to VirusTotal before the infrastructure went online.

Given that these files were submitted to VirusTotal prior to the infrastructure going online, and because some of the samples included rules to hide local IP addresses, it is possible that the samples were submitted to VirusTotal to test antivirus (AV) detection before being used. Additionally, a version that appears to be under development was submitted at the end of November from Brazil, further suggesting VirusTotal was being used by the threat actor or group behind Symbiote for detection testing.

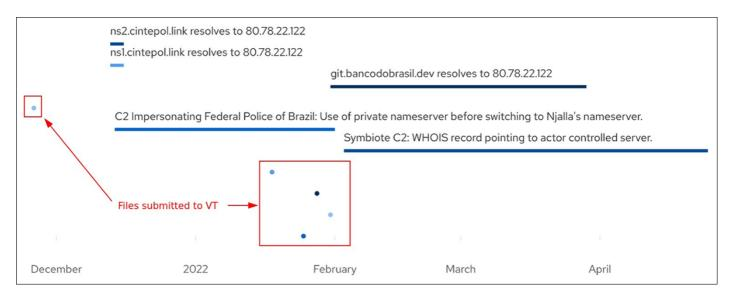


Figure 4: Timeline showing when files were submitted to VirusTotal and when network infrastructure went active

Similarity to Other Malware

Symbiote appears to be designed for both credential stealing and to provide remote access to infected Linux servers. Symbiote is not the first Linux malware developed for this goal. In 2014, ESET released an in-depth analysis of Ebury, an OpenSSH backdoor that also performs credential stealing. There are some similarities in the techniques used by both malware families. Both use hooked functions to capture credentials and exfiltrate the captured data as DNS requests. However, the authentication method to the backdoor used by the two malware families is different. When we first analyzed the samples with Intezer Analyze, only unique code was detected (Figure 5). As no code is shared between Symbiote and Ebury/Windigo or any other known malware, we can confidently conclude that Symbiote is a new, undiscovered Linux malware.

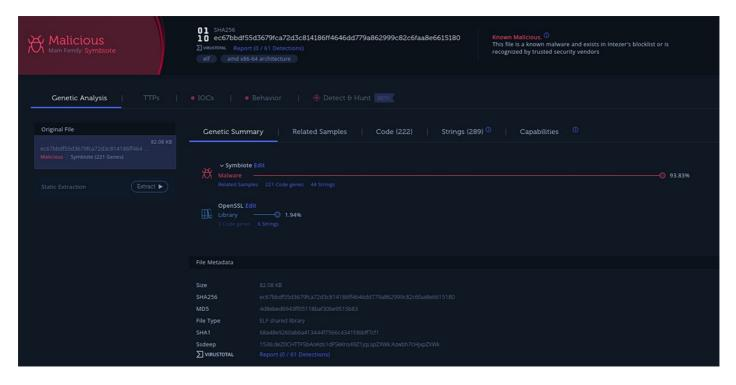


Figure 5: Intezer analysis of a Symbiote sample showing only genes classified as Symbiote

Conclusion

Symbiote is a malware that is highly evasive. Its main objective is to capture credentials and to facilitate backdoor access to infected machines. Since the malware operates as a userland level rootkit, detecting an infection may be difficult. Network telemetry can be used to detect anomalous DNS requests, and security tools such as antivirus and endpoint detection and response (EDR) should be statically linked to ensure they are not "infected" by userland rootkits.

Indicators of Compromise (IoCs)

Hashes

| Hash | Notes |
|---|--|
| 121157e0fcb728eb8a23b55457e89d45d76a | "kerneldev.so.bkp." Appears to be an early |
| a3b7d01d3d49105890a00662c924 | development build. |
| f55af21f69a183fb8550ac60f392b05df14aa01 | "mt64so." Missing credential exfiltration |
| d7ffe9f28bc48a118dc110b4c | over DNS. |
| ec67bbdf55d3679fca72d3c814186ff4646dd7 | "search.so." First sample with credential |
| | exfiltration of DNS. |
| a0cd554c35dee3fed3d1607dc18debd1296fa | "liblinux.so." |
| <u>aee29b5bd77ff83ab6956a6f9d6</u> | |
| 45eacba032367db7f3b031e5d9df10b30d016 | "certbotx64." dnscat2 |
| 64f24da6847322f6af1fd8e7f01 | |

Ports Hidden

- 45345
- 34535
- 64543
- 24645

- 47623
- 62537
- 43253
- 43753
- 63424
- 26424

Domains Hidden

- assets[.]fans
- caixa[.]cx
- dpf[.]fm
- bancodobrasil[.]dev
- cctdcapllx0520
- cctdcapllx0520[.]df[.]caixa
- webfirewall[.]caixa[.]wf
- caixa[.]wf

Process Names Hidden

- javaserverx64
- javaclientex64
- javanodex86
- · apache2start
- apache2stop
- [watchdog/0]
- certbotx64
- certbotx86
- javautils

File Names Hidden

- · apache2start
- apache2stop
- · profiles.php
- 404erro.php
- javaserverx64
- javaclientex64
- javanodex86
- liblinux.so
- java.h
- open.h
- mpt86.h
- · sqlsearch.php
- · indexq.php
- mt64.so
- · certbot.h

- cert.h
- certbotx64
- certbotx86
- javautils
- search.so

Credential Exfil Domains

- *.x3206.caixa.cx
- *.dev21.bancodobrasil.dev